

# Arens Controls **Hydraulic Lever Control**C6 Series (C61, C62 & C63)

The C6 Series offers simple, rugged two-axis operator controls for remote actuation of two hydraulic valves. These controls are designed to actuate push-pull control cables or mechanical linkages. The C6 series compact size and minimal foot-print helps streamline operator workstations for Off-Highway, Construction and Agricultural machines.

The C6 Series enables the operator to actuate two hydraulic valves with a single motion across 8 lever positions, increasing efficiency and reducing operator fatigue. These control levers are used to lift and actuate hydraulic spool valves.

The Input Levers can be made to accommodate almost any configuration, bridging the gap between the required dashboard placement of the control body and the optimal control grip location for the operator. This allows the OEM design team to easily accommodate the ideal location for installation and operator comfort.

The Control Grip handle offers push button or rocker switches in the thumb-positions under durable EPDM covers as well as single or dual pushbuttons on the handle body for finger actuation.

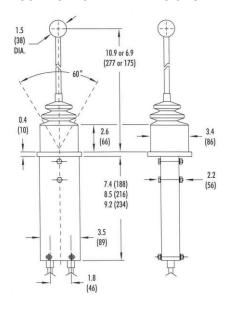


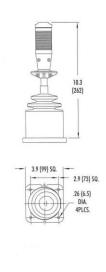
#### **SPECIFICATIONS**

| VALVE CONTROL        | 8-Position control   | Actuates one or two valves   |
|----------------------|--|--|
| INPUT MOTION         | Symmetrical  | ±30°   |
| OUTPUT STROKE        | Push-Pull or Rod Linkage   | ±0.50 inch (±12.7mm)   |
| STANDARD CONNECTIONS | Push-Pull Cable<br>Push-Pull Cable<br>Push-Pull Cable<br>Rod Linkage<br>Rod Linkage<br>Rod Linkage | 10-32 Bulkhead<br>1/4-28 Clamp<br>5/16-24 Bulkhead<br>5/16-24<br>3/8-24<br>9/16-18 |
| LOAD                 | Working Load   | 100 lbs (445 N) each output  |
| MATERIALS            | Body<br>Sliders<br>Lever<br>Top Boot   | Nylon<br>Steel<br>Steel<br>Molded  |
| CONTROL HANDLE       | Ball Knob<br>Control Grip<br>Joystick  | Standard<br>Optional<br>Optional   |

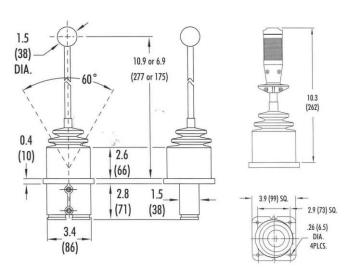
# **MECHANICAL DIMENSIONS (mm)**

### **PUSH-PULL CABLE DIMENSIONS**





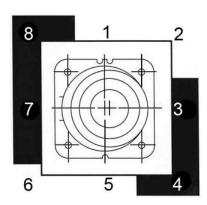
#### **ROD-LINKAGE DIMENSIONS**



# 8-POSITION OUTPUT CHART

The C6 actuates two hydraulic valves, and this chart shows the output motion for each Cable or Rod Linkage.

This gives the Vehicle Operator a wider range of control with a single lever.



| Lever           | Output | Motion |
|-----------------|--------|--------|
| <b>Position</b> | À      | В      |
| 1               | PULL   | PUSH   |
| 2               | PULL   |        |
| 3               | PULL   | PULL   |
| 4               |        | PULL   |
| 5               | PUSH   | PULL   |
| 6               | PUSH   |        |
| 7               | PUSH   | PUSH   |
| 8               |        | PUSH   |



© 2023 Curtiss-Wright. All rights reserved. Specifications are subject to change without notice. All trademarks are property of their respective owners.



