SLS130 LINEAR DISPLACEMENT SENSOR

The SLS130 range is designed to provide performance benefits within a compact, lightweight package in stroke lengths from 25 to 200mm. With a choice of mounting options and accessories, this sensor is ideally suited to a wide range of industrial applications.

PERFORMANCE

Electrical stroke E	mm	25	50	75	100	125	150	175	200				
Resistance ±10%	kΩ	1	2	3	4	5	6	7	8				
Independent linearity													
guaranteed	±%	0.25	0.25	0.15	0.15	0.15	0.15	0.15	0.15				
typical	±%	0.15	0.15	0.15	0.10	0.10	0.07	0.07	0.07				
Power dissipation at 20°C	W	0.5	1.0	1.5	2.0	2.5	3.0	3.5	4.0				
Applied voltage maximum	Vdc	22	44	67	74	74	74	74	74				
Electrical output		Minimum of 0.5% to 99.5% applied volts											
Resolution		Virtually infinite											
Hysteresis (repeatability)		Less than 0.01mm											
Operational temperature	°C	-30 to +100 (tested to +130 for 12 hours duration)											
Output smoothness		To MIL-R-39023 grade C 0.1%											
Insulation resistance		Greater than 100M Ω at 500Vdc											
Operating mode		Voltage divider only - see Circuit Recommendation below											
Wiper circuit impedance		Minimum of 100 x track resistance or 0.5M Ω (whichever is greater)											
Operating force maximum													
sealed	gf	500 in horizontal plane											
unsealed	gf	250 in horizontal plane											
Life at 250mm per second		Typically greater than 100 million operations (50 x 10 ⁶ cycles) at 25mm stroke length											
Dither life		200 million operations (100 x 10 ⁶ cycles) at ±0.5mm, 60Hz											
Sealing		IP50 standard - IP66 see options											
Shaft seal life		20 million operations (10 x 10 ⁶ cycles) - replaceable											
Shaft velocity maximum	m/s	10											
Vibration		RTCA 160D 10Hz to 2kHz (random) @12.6g (rms) - all axes											
Shock		Less than 0.04% output change @2500g - all axes											
CIRCUIT			Hybrid track potentiometers feature a high wiper contact resistance, therefore operational checks										
RECOMMENDATION		should be carried out only in the voltage divider mode. Hybrid track potentiometers should be											

the output smoothness and affect the linearity.

OPTIONS

Compact shaft Integral shaft seal - IP 66 **Extended cable length** Mounting **Protective sleeve** Spring loaded shaft kit

ACCESSORIES

AVAILABILITY

Compact shaft will reduce dimension D by 25mm Designed to accept integral shaft seal to give IP66 rating 10m output cable can be specified Body clamp, flange or quick release balljoint mounting kits can be supplied For all stroke lengths - self aligning bearings only. See ordering code For stroke lengths 25 to 150mm with /L shaft option and /50 sealing option only

used only as voltage dividers, with a minimum wiper circuit impedance of 100 x track resistance or $0.5M\Omega$ (whichever is greater). Operation with wiper circuits of lower impedance will degrade

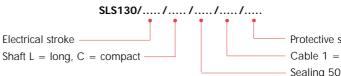
Body clamp kit - SA200264, Flange kit - SA200266 Mounting kits Quick release balljoint (Heim) - SA200337

Protective sleeve - SA202984/...../....

Shaft L=Long, C=Compact Electrical stroke (select to match SLS130 sensor) SA200265/stroke (For use with option L/50 units only)

Spring loaded shaft kit -

All standard configurations can be supplied rapidly from the factory - check with your local supplier for more details

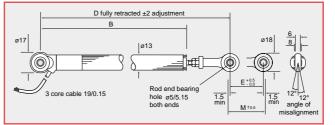


Protective sleeve N=None, P=Fitted
Cable 1 = 1m, 10 = 10m
Sealing 50 = IP50, 66 = IP66

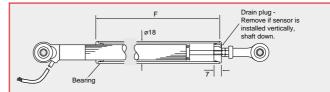
DIMENSIONS AND MOUNTING OPTIONS

Note: drawings not to scale

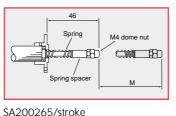
SELF ALIGNING BEARING MOUNTING



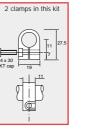
PROTECTIVE SLEEVE OPTION - P

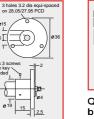


SPRING RETURN OPTION †



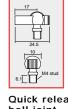
MOUNTING OPTIONS





Flange mounting

SA200266





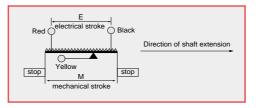
(25 to 150mm stroke lengths and /L/50 options only)

Body clamp SA200264

Electrical stroke E	mm	25	50	75	100	125	150	175	200
Mechanical stroke M	mm	29	54	79	104	129	154	179	204
Body length B	mm	110.5	135.5	160.5	185.5	210.5	235.5	260.5	285.5
Between centres D									
standard sensor (L)	mm	173.6	198.6	223.6	248.6	273.6	298.6	323.6	348.6
compact shaft sensor (C)	mm	148.6	173.6	198.6	223.6	248.6	273.6	298.6	323.6
Sleeve length F									
standard sensor (L)	mm	102	127	152	177	202	227	252	277
compact shaft sensor (C)	mm	77	102	127	152	177	202	227	252
Weight approximate									
standard sensor (L)	g	64	71	78	85	92	99	106	113
compact shaft sensor (C)	g	60	67	74	81	88	95	102	109

ELECTRICAL CONNECTIONS

3 core cable: PUR sheathed 1m long with ETFE insulated 19/0.15 cores.



ım 25 50 75 ⁻

7



www.pennyandgiles.com

Penny & Giles Position sensors, joysticks and solenoids for commercial and industrial applications.

15 Airfield Road Christchurch Dorset BH23 3TG United Kingdom + 44 (0) 1202 409409 + 44 (0) 1202 409475 Fax sales@pennyandgiles.com

665 North Baldwin Park Boulevard City of Industry, CA 91746 USA +1 626 480 2150 +1 626 369 6318 Fax us.sales@pennyandgiles.com

Straussenlettenstr. 7b 85053 Ingolstadt, Germany +49 (0) 841 885567-0 +49 (0) 841 885567-67 Fax info@penny-giles.de

3-1-A, Xiandai Square, No 333 Xingpu Rd, Suzhou Industrial Park, 215126 China +86 512 6287 3380 +86 512 6287 3390 Fax sales@pennyandgiles.com.cn

The information contained in this brochure on product applications should be used by customers for guidance only. Penny+Giles Controls Ltd makes no warranty or representation in respect of product fitness or suitability for any particular design application, environment, or otherwise, except as may subsequently be agreed in a contract for the sale and purchase of products. Customer's should therefore satisfy themselves of the actual performance requirements and subsequently the products suitability for any particular design application and the environment in which the product is to be used.

Continual research and development may require change to products and specification without prior notification. All trademarks acknowledged.

© Penny+Giles Controls Ltd 2012

Innovation In Motion

36 Nine Mile Point Industrial Estate Cwmfelinfach Gwent NP11 7HZ United Kingdom + 44 (0) 1495 202000 + 44 (0) 1495 202006 Fax sales@pennyandgiles.com

